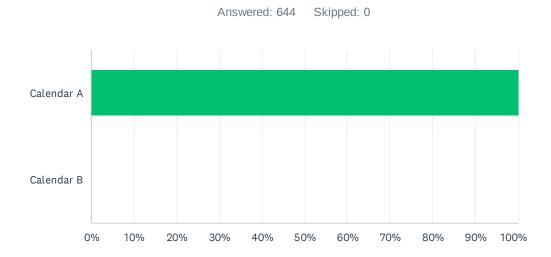
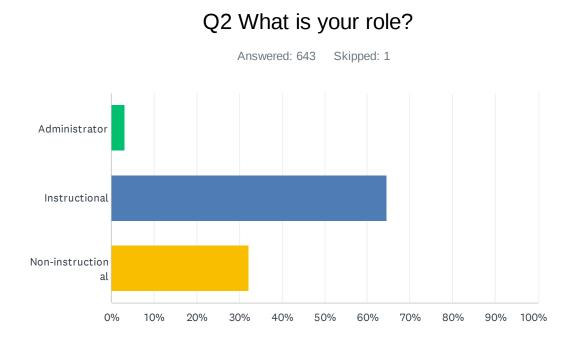
Q1 After reviewing the two calendar options for the 2025-2026school year, please indicate your preferred choice.

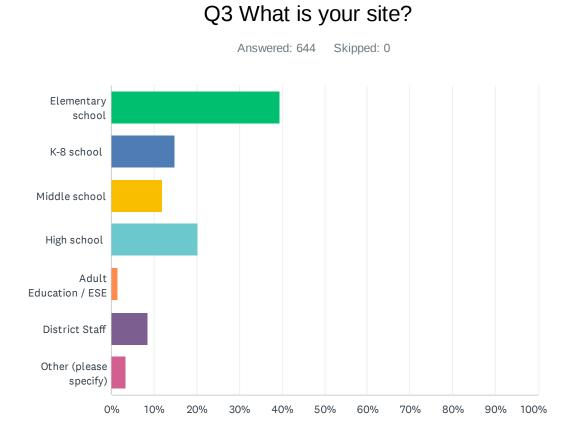


ANSWER CHOICES	RESPONSES	
Calendar A	100.00%	644
Calendar B	0.00%	0
TOTAL		644



ANSWER CHOICES	RESPONSES	
Administrator	3.11%	20
Instructional	64.70%	416
Non-instructional	32.19%	207
TOTAL		643





ANSWER CHOICES	RESPONSES	
Elementary school	39.44% 254	4
K-8 school	14.91% 96)6
Middle school	11.96% 77	7
High school	20.19% 130	0
Adult Education / ESE	1.55% 10	.0
District Staff	8.54% 55	5
Other (please specify)	3.42% 22	2
TOTAL	644	4