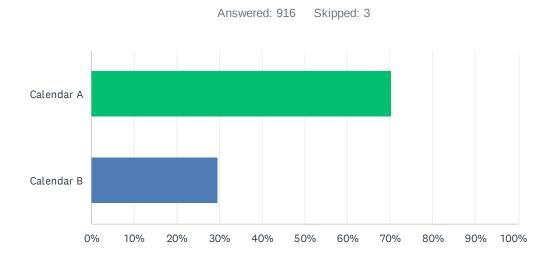
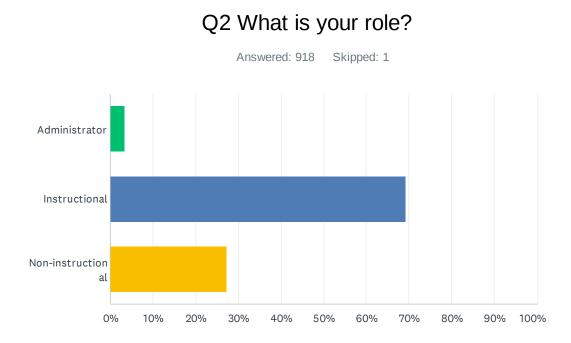
Q1 After reviewing the two calendar options for the 2025-2026school year, please indicate your preferred choice.

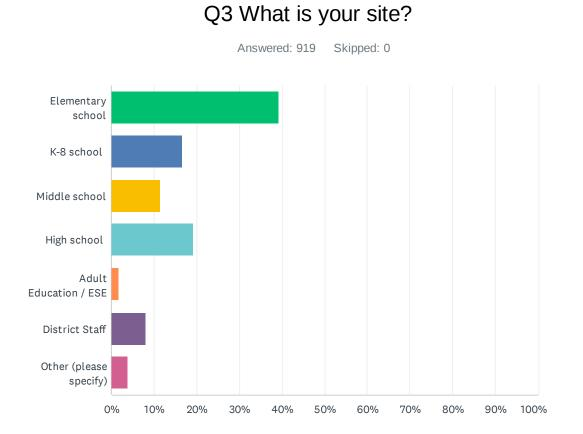


ANSWER CHOICES	RESPONSES	
Calendar A	70.31%	644
Calendar B	29.69%	272
TOTAL		916



ANSWER CHOICES	RESPONSES	
Administrator	3.38%	31
Instructional	69.39%	637
Non-instructional	27.23%	250
TOTAL		918





ANSWER CHOICES	RESPONSES	
Elementary school	39.17%	360
K-8 school	16.65%	153
Middle school	11.43%	105
High school	19.15%	176
Adult Education / ESE	1.74%	16
District Staff	8.05%	74
Other (please specify)	3.81%	35
TOTAL	9	919